Whole Product Dynamic "Real-World" Protection Test



comparatives

March-June 2015

Language: English

July 2015

Last revision: 13th July 2015

www.av-comparatives.org



Content



Introduction	2
Content	2
Test Procedure	4
Settings	5
Preparation for every testing day	5
Testing Cycle for each malicious URL	5
Test Set	6
Tested products	7
Test Cases	
Results	8
Summary Results (March-June)	9
Award levels reached in this test	14
Convright and Disclaimer	15

Introduction

Malicious software poses an ever-increasing threat, not only due to the number of malware programs increasing, but also due to the nature of the threats. Infection vectors are changing from simple file-based methods to distribution via the Internet. Malware is increasingly focusing on users, e.g. by deceiving them into visiting infected web pages, installing rogue/malicious software or opening emails with malicious attachments.

The scope of protection offered by antivirus programs is extended by the inclusion of e.g. URL-blockers, content filtering, reputation systems and user-friendly behaviour-blockers. If these features are perfectly coordinated with the signature-based and heuristic detection, the protection provided against threats increases.

In this test, all protection features of the product can be used to prevent infection - not just signatures or heuristic file scanning. A suite can step in at any stage of the process – accessing the URL, downloading the file, formation of the file on the local hard drive, file access, file execution – to protect the PC. This means that the test achieves the most realistic way of determining how well the security product protects the PC. Because all of a suite's components can be used to protect the PC, it is possible for a product to score well in the test by having e.g. very good behavioural protection, but a weak URL blocker. However, we would recommend that all parts of a product should be as effective as possible. It should be borne in mind that not all malware enters computer systems via the Internet, and that e.g. a URL blocker is ineffective against malware introduced to a PC via a USB flash drive or over the local area network.

In spite of these new technologies, it remains very important that the signature-based and heuristic detection abilities of antivirus programs continue to be tested. Even with all the protection features available, the growing frequency of zero-day attacks means that some computers will inevitably become infected. As signatures can be updated, they provide the opportunity to recognize and remove malware which was initially missed by the security software. The newer, "non-conventional" protection technologies often offer no means of checking existing data stores for already-infected files, which can be found on the file servers of many companies. Those new security layers should be understood as an addition to good detection rates, not as a replacement.

The Whole-Product Dynamic "Real-World" Protection test is a joint project of AV-Comparatives and the University of Innsbruck's Faculty of Computer Science and Quality Engineering. It is partially funded by the Republic of Austria.

The methodology of our Real-World Protection Test has received the following awards and certifications, including:

- Constantinus Award given by the Austrian government
- Cluster Award given by the Standortagentur Tirol Tyrolean government
- **eAward** given by report.at (Magazine for Computer Science) and the Office of the Federal Chancellor
- Innovationspreis IT "Best Of" given by Initiative Mittelstand Germany





Test Procedure

Testing dozens of antivirus products with hundreds of URLs each per day is a great deal of work, which cannot be done manually (as it would involve visiting thousands of websites in parallel), so it is necessary to use some sort of automation.

Lab Setup

Every potential test-case to be used in the test is run and analysed on a clean machine without antivirus software, to ensure that it is a suitable candidate. If the malware meets both of these criteria, the source URL is added to the list to be tested with security products. Any test cases which turn out not to be appropriate are excluded from the test set.

Every security program to be tested is installed on its own test computer. All computers are connected to the Internet. Each system is manually updated every day, and each product is updated before every single test case. Each test PC has its own external IP address. We make special arrangements with ISPs to ensure a stable Internet connection for each PC, and take the necessary precautions (with specially configured firewalls etc.) not to harm other computers (i.e. not to cause outbreaks).

Software

The tests were performed under Microsoft Windows 7 Home Premium SP1 64-Bit, with updates as of 1st February 2015. Some further installed software includes:

	Vendor	Product	Version
	Adobe	Flash Player ActiveX	16.0
	Adobe	Flash Player Plug-In	16.0
	Adobe	Acrobat Reader	11.0
	Apple	QuickTime	7.76
	Microsoft	Internet Explorer	11.0

Vendor	Product	Version
Microsoft	Office Home	2013
Microsoft	.NET Framework	4.5.2
Mozilla	Firefox	35.0.1
Oracle	Java	1.8.0.31
VideoLAN	VLC Media Player	2.1.5

The use of more up-to-date third-party software and an updated Microsoft Windows 7 64-Bit makes it much harder to find exploits in-the-field for the test. Users should always keep their systems and applications up-to-date, in order to minimize the risk of being infected through exploits which use unpatched software vulnerabilities.



Settings

We use every security suite with its default settings. Our Whole-Product Dynamic Protection Test aims to simulate real-world conditions as experienced every day by users. If user interactions are shown, we choose "Allow" or equivalent. If the product protects the system anyway, we count the malware as blocked, even though we allow the program to run when the user is asked to make a decision. If the system is compromised, we count it as user-dependent. We consider "protection" to mean that the system is not compromised. This means that the malware is not running (or is removed/terminated) and there are no significant/malicious system changes. An outbound-firewall alert about a running malware process, which asks whether or not to block traffic from the users' workstation to the Internet, is too little, too late and not considered by us to be protection.

Preparation for every testing day

Every morning, any available security software updates are downloaded and installed, and a new base image is made for that day. Before <u>each</u> test case is carried out, the products have some time to download and install newer updates which have just been released, as well as to load their protection modules (which in several cases takes some minutes). In the event that a major signature update for a product is made available during the day, but fails to download/install before each test case starts, the product will at least have the signatures that were available at the start of the day. This replicates the situation of an ordinary user in the real world.

Testing Cycle for each malicious URL

Before browsing to each new malicious URL we update the programs/signatures (as described above). New major product versions (i.e. the first digit of the build number is different) are installed once at the beginning of the month, which is why in each monthly report we only give the main product version number. Our test software monitors the PC, so that any changes made by the malware will be recorded. Furthermore, the recognition algorithms check whether the antivirus program detects the malware. After each test case the machine is reset to its clean state.

Protection

Security products should protect the user's PC. It is not very important at which stage the protection takes place. It could be while browsing to the website (e.g. protection through URL Blocker), while an exploit tries to run, while the file is being downloaded/created or when the malware is executed (either by the exploit or by the user). After the malware is executed (if not blocked before), we wait several minutes for malicious actions and also to give e.g. behaviour-blockers time to react and remedy actions performed by the malware. If the malware is not detected and the system is indeed infected/compromised, the process goes to "System Compromised". If a user interaction is required and it is up to the user to decide if something is malicious, and in the case of the worst user decision the system gets compromised, we rate this as "user-dependent". Because of this, the yellow bars in the results graph can be interpreted either as protected or not protected (it's up to each individual user to decide what he/she would probably do in that situation).



Due to the dynamic nature of the test, i.e. mimicking real-world conditions, and because of the way several different technologies (such as cloud scanners, reputation services, etc.) work, it is a matter of fact that such tests cannot be repeated or replicated in the way that e.g. static detection rate tests can. Anyway, we log as much data as reasonably possible to support our findings and results. Vendors are invited to provide useful log functions in their products that can provide the additional data they want in the event of disputes. After each testing month, manufacturers are given the opportunity to dispute our conclusion about the compromised cases, so that we can recheck if there were maybe some problems in the automation or with our analysis of the results.

In the case of cloud products, we can only consider the results that the products achieved in our lab at the time of testing; sometimes the cloud services provided by the security vendors are down due to faults or maintenance downtime by the vendors, but these cloud-downtimes are often not disclosed to the users by the vendors. This is also a reason why products relying too heavily on cloud services (and not making use of local heuristics, behaviour blockers, etc.) can be risky, as in such cases the security provided by the products can decrease significantly. Cloud signatures/reputation should be implemented in the products to complement the other local/offline protection features, but not replace them completely, as e.g. offline cloud services would mean the PCs are being exposed to higher risks.

Test Set

We aim to use visible and relevant malicious websites/malware that are currently out there, and present a risk to ordinary users. We usually try to include about 50% URLs that point directly to malware executables; this causes the malware file to be downloaded, thus replicating a scenario in which the user is tricked by social engineering into following links in spam mails or websites, or installing some Trojan or other malicious software. The rest are drive-by exploits - these are usually well covered by almost all major security products, which may be one reason why the scores look relatively high.

We use our own crawling system to search continuously for malicious sites and extract malicious URLs (including spammed malicious links). We also search manually for malicious URLs. If our in-house crawler does not find enough valid malicious URLs on one day, we have contracted some external researchers to provide additional malicious URLs (initially for the exclusive use of AV-Comparatives) and look for additional (re)sources.

In this kind of testing, it is very important to use enough test cases. If an insufficient number of samples are used in comparative tests, differences in results may not indicate actual differences in protective capabilities among the tested products¹. Our tests use more test cases (samples) per product and month than any similar test performed by other testing labs. Because of the higher statistical significance this achieves, we consider all the products in each results cluster to be equally effective, assuming that they have a false-positives rate below the industry average.

¹ Read more in the following paper: http://www.av-comparatives.org/images/stories/test/statistics/somestats.pdf





Comments

Microsoft Security Essentials, which provides basic malware protection, can easily be installed from Windows Update, and is used as the basis of comparison for malware protection. Microsoft Windows 7 includes a firewall and automatic updates, and warns users about executing files downloaded from the Internet. Most modern browsers include phishing/URL-Filters and warn users about downloading files from the Internet. Despite the various build-in protection features, systems can become infected anyway. The reason for this is usually the ordinary user, who may be tricked by social engineering into visiting malicious websites or installing malicious software. Users expect a security product not to ask them if they really want to e.g. execute a file, but expect that the security product will protect the system in any case without them having to think about it, and despite what they do (e.g. executing unknown files).

Tested products

For this test, we normally use the Internet security suite, as any protection features that prevent the system from being compromised can be used. However, a vendor can choose to enter their basic antivirus product instead, if they prefer. The main versions of the products tested in each monthly test run are shown below:

Vendor	Product	Version March	Version April	Version May	Version June
Avast	Free Antivirus	2015	2015	2015	2015
AVG	Internet Security	2015	2015	2015	2015
Avira	Antivirus Pro	14.0	15.0	15.0	15.0
Baidu	Antivirus (English)	5.0	5.0	5.4	5.4
Bitdefender	Internet Security	2015	2015	2015	2015
BullGuard	Internet Security	15.0	15.0	15.0	15.1
Emsisoft	Anti-Malware	9.0	9.0	10.0	10.0
eScan	Internet Security	14.0	14.0	14.0	14.0
ESET	Smart Security	8.0	8.0	8.0	8.0
F-Secure	Internet Security	2015	2015	2015	2015
Fortinet	FortiClient (with FortiGate) ²	5.2	5.2	5.2	5.2
Kaspersky Lab	Internet Security	2015	2015	2015	2015
Lavasoft	Ad-Aware Free Antivirus+	11.6	11.6	11.6	11.6
McAfee	Internet Security	2015	2015	2015	2015
Microsoft	Security Essentials	4.7	4.7	4.7	4.8
Panda	Free Antivirus	15.1	15.1	15.1	15.1
Quick Heal	Total Security	16.0	16.0	16.0	16.0
Sophos	Endpoint Security and Control	10.3	10.3	10.3	10.3
Tencent	PC Manager (English)	10.4	10.4	10.4	10.4
ThreatTrack	Vipre Internet Security	2015	2015	2015	2015
Trend Micro	Internet Security	2015	2015	2015	2015

² The cloud-based behaviour-analysis feature of Fortinet is only available to enterprises customers who also purchased a FortiGate.



-

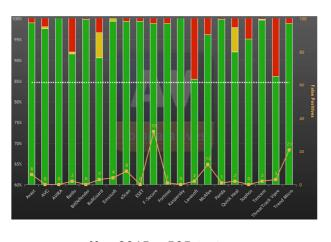
Test Cases

Test period	Test cases
5 th to 25 th March 2015	410
1 st to 23 th April 2015	417
4 th to 22 nd May 2015	595
1st to 23rd June 2015	473
TOTAL	1895

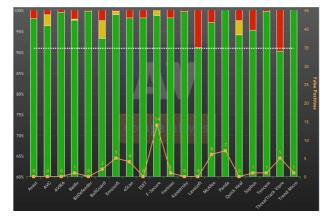
Results

Below you can see an overview of the individual testing months³.

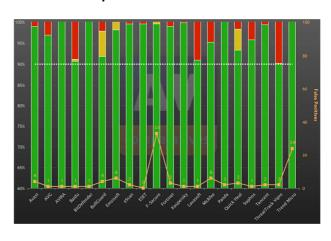
March 2015 - 410 test cases



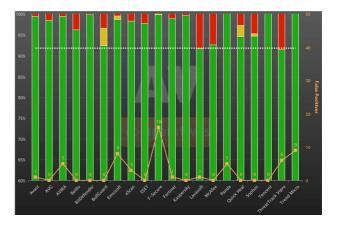
May 2015 - 595 test cases



April 2015 - 417 test cases



June 2015 - 473 test cases



We purposely do not give exact numbers for the individual months in this report, to avoid the minor differences of a few cases being misused to state that one product is better than the other in a given month and with a given test-set size. We provide the total numbers in the overall reports, where the size of the test-set is bigger, and differences that are more significant may be observed.

³ Interested users who want to see the exact protection rates and FP rates for every month can see the monthly updated interactive charts on our website: http://chart.av-comparatives.org/chart1.php



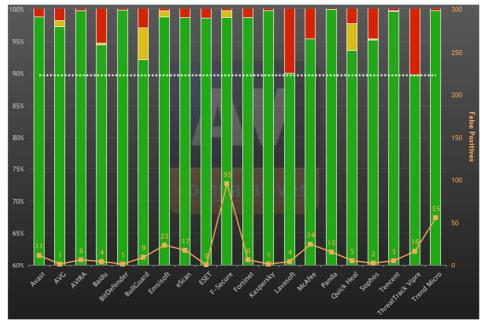
- 8 -

Summary Results (March-June)

Test period: March – June 2015 (1895 Test cases)

	Blocked	User dependent	Compromised	PROTECTION RATE [Blocked % + (User dependent %)/2] ⁴	Cluster ⁵
Panda	1894	-	1	99,9%	1
Bitdefender	1892	-	3	99,8%	1
Kaspersky Lab	1890	-	5	99,7%	1
Trend Micro	1890	-	5	99,7%	1
Avira	1889	-	6	99,7%	1
Tencent	1888	1	6	99,7%	1
Emsisoft	1872	17	6	99,2%	1
F-Secure	1871	19	5	99,2%	1
Avast	1872	-	23	98,8%	1
eScan	1871	-	24	98,7%	1
Fortinet	1870	-	25	98,7%	1
ESET	1868	-	27	98,6%	1
AVG	1843	18	34	97,7%	1
Quick Heal	1773	78	44	95,6%	2
McAfee	1807	-	88	95,4%	2
Sophos	1804	3	88	95,3%	2
BullGuard	1746	95	54	94,6%	2
Baidu	1789	6	100	94,6%	2
Lavasoft	1705	-	190	90,0%	3
ThreatTrack Vipre	1699	-	196	89,7%	3
Microsoft	1697	-	198	89,6%	3

The graph below shows the overall protection rate (all samples), including the minimum and maximum protection rates for the individual months.

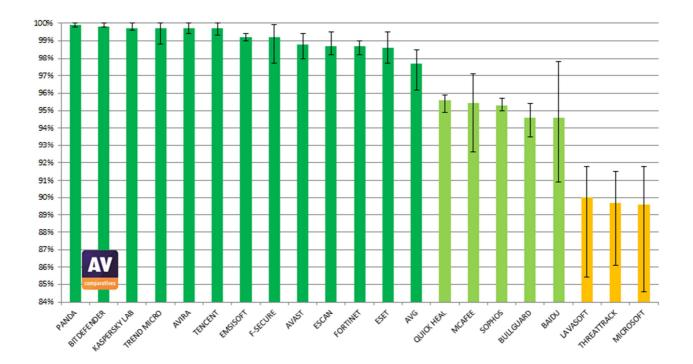


⁴ User-dependent cases are given half credit. For example, if a program blocks 80% by itself, and another 20% of cases are user-dependent, we give half credit for the 20%, i.e. 10%, so it gets 90% altogether.

⁵ Hierarchical Clustering Method: defining clusters using average linkage between groups (Euclidian distance) based on the protection rate (see dendrogram on page 12).



- 9 -





Whole-Product "False Alarm" Test (wrongly blocked domains/files)

The false-alarm test in the Whole-Product Dynamic "Real-World" Protection Test consists of two parts: wrongly blocked domains (while browsing) and wrongly blocked files (while downloading/installing). It is necessary to test both scenarios because testing only one of the two above cases could penalize products that focus mainly on one type of protection method, either URL filtering or on-access/behaviour/reputation-based file protection.

a) Wrongly blocked domains (while browsing)

We used around one thousand randomly chosen popular domains. Blocked non-malicious domains/URLs were counted as false positives (FPs). The wrongly blocked domains have been reported to the respective vendors for review and should now no longer be blocked.

By blocking whole domains, the security products not only risk causing a loss of trust in their warnings, but also possibly causing financial damage (besides the damage to website reputation) to the domain owners, including loss of e.g. advertisement revenue. Due to this, we strongly recommend vendors to block whole domains only in the case where the domain's sole purpose is to carry/deliver malicious code, and otherwise block just to the malicious pages (as long as they are indeed malicious). Products which tend to block URLs based e.g. on reputation may be more prone to this and score also higher in protection tests, as they may block many unpopular/new websites.

b) Wrongly blocked files (while downloading/installing)

We used around two thousand different applications listed either as top downloads or as new/recommended downloads from various download portals. The applications were downloaded from the original software developers' websites (instead of the download portal host), saved to disk and installed to see if they are blocked at any stage of this procedure. Additionally, we included a few clean files that were encountered and disputed over the past months of the Real-World Protection Test.

The duty of security products is to protect against malicious sites/files, not to censor or limit the access only to well-known popular applications and websites. If the user deliberately chooses a high security setting, which warns that it may block some legitimate sites or files, then this may be considered acceptable. However, we do not regard it to be acceptable as a default setting, where the user has not been warned. As the test is done at points in time and FPs on very popular software/websites are usually noticed and fixed within a few hours, it would be surprising to encounter FPs with very popular applications. Due to this, FP tests which are done e.g. *only* with very popular applications, or which use *only* the top 50 files from whitelisted/monitored download portals would be a waste of time and resources. Users do not care whether they are infected by malware that affects only them, just as they do not care if the FP count affects only them. While it is preferable that FPs do not affect many users, it should be the goal to avoid having any FPs and to protect against any malicious files, no matter how many users are affected or targeted. Prevalence of FPs based on user-base data is of interest for internal QA testing of AV vendors, but for the ordinary user it is important to know how accurately its product distinguishes between clean and malicious files.



The below table shows the numbers of wrongly blocked domains/files:

	Wrongly blocked clean domains/files (blocked / user-dependent ⁶)	Wrongly blocked score ⁷
ESET, Microsoft	- / - (-)	-
AVG, Bitdefender, Kaspersky Lab	1 / - (1)	1
Sophos	2 / - (2)	2
Baidu	3 / 1 (4)	3.5
Lavasoft	4 / - (4)	4
Quick Heal	4 / 1 (5)	4.5
Tencent	5 / - (5)	5
Avira, Fortinet	6 / - (6)	6
BullGuard	9 / - (9)	9
Avast	11 / - (11)	11
	average (14)	average (12)
Panda	15 / - (15)	15
ThreatTrack Vipre	16 / - (16)	16
eScan	16 / 1 (17)	16.5
Emsisoft	13 / 10 (23)	18
McAfee	24 / - (24)	24
F-Secure	18 / 77 (95)	56.5
Trend Micro	55 / - (55)	55

To determine which products have to be downgraded in our award scheme due to the rate of wrongly blocked sites/files, we backed up our decision by using statistical methods and by looking at the average scores. The following products with above-average FPs have been downgraded: Emsisoft, eScan, F-Secure, McAfee, Panda, ThreatTrack Vipre and Trend Micro.

⁷ Lower is better.



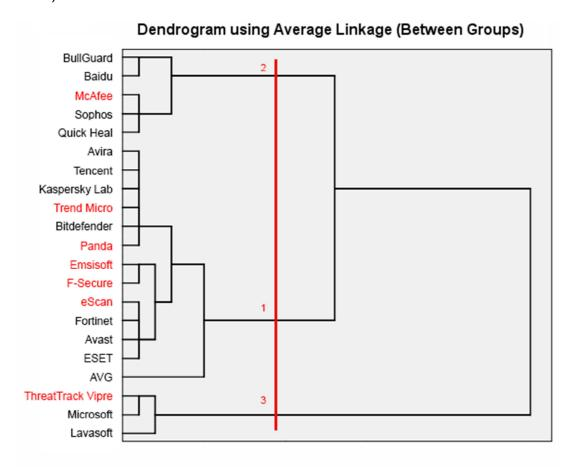


- 12 -

⁶ Although user dependent cases are extremely annoying (esp. on clean files) for the user, they were counted only as half for the "wrongly blocked rate" (like for the protection rate).

Illustration of how awards were given

The dendrogram (using average linkage between groups) shows the results of the hierarchical cluster analysis. It indicates at what level of similarity the clusters are joined. The red drafted line defines the level of similarity. Each intersection indicates a group (in this case 3 groups)⁸. Products that had above-average FPs (wrongly blocked score) are marked in red (and downgraded according to the ranking system below).



Ranking system	Protection score Cluster ⁹ 4	Protection score Cluster 3	Protection score Cluster 2	Protection score Cluster 1
<Ø FPs	Tested	Standard	Advanced	Advanced+
> Ø FPs	Tested	Tested	Standard	Advanced

⁹ See protection score clusters on page 9.





⁸ As almost all products scored highly (over 90%) in this test, we have used three instead of four clusters.

Award levels reached in this test

The awards are decided and given by the testers based on the observed test results (after consulting statistical models). The following awards¹⁰ are for the results reached in this Whole-Product Dynamic "Real-World" Protection Test:

AWARD LEVELS	PRODUCTS	
ADVANCED+ -REAL WORLD- PROTECTION TEST COMPARATIVES ADVANCED -REAL WORLD- PROTECTION TEST COMPARATIVES JUL 2015	Bitdefender Kaspersky Lab Avira Tencent Avast Fortinet ESET AVG Panda* Trend Micro* Emsisoft* F-Secure* eScan* Quick Heal Sophos	
STANDARD -REAL WORLD- PROTECTION TEST Comparatives JUL 2015	BullGuard Baidu McAfee* Lavasoft	
TESTED -REAL WORLD- PROTECTION TEST Comparatives JUL 2015	ThreatTrack Vipre*	

^{*} downgraded by one rank due to the score of wrongly blocked sites/files (FPs); see page 12

Expert users who do not care about wrongly blocked files/websites (false alarms) are free to rely on the protection rates on page 9 instead of our awards ranking which takes FPs in consideration.

¹⁰ Microsoft security products are currently not included in the awards page, as their out-of-box protection is (optionally) included in the operating system and is therefore out-of-competition.



-

Copyright and Disclaimer

This publication is Copyright © 2015 by AV-Comparatives ®. Any use of the results, etc. in whole or in part, is ONLY permitted with the explicit written agreement of the management board of AV-Comparatives, prior to any publication. AV-Comparatives and its testers cannot be held liable for any damage or loss which might occur as a result of, or in connection with, the use of the information provided in this paper. We take every possible care to ensure the correctness of the basic data, but liability for the correctness of the test results cannot be taken by any representative of AV-Comparatives. We do not give any guarantee of the correctness, completeness, or suitability for a specific purpose of any of the information/content provided at any given time. No-one else involved in creating, producing or delivering test results shall be liable for any indirect, special or consequential damage, or loss of profits, arising out of, or related to, the use (or inability to use), the services provided by the website, test documents or any related data.

For more information about AV-Comparatives and the testing methodologies please visit our website.

AV-Comparatives (July 2015)

